

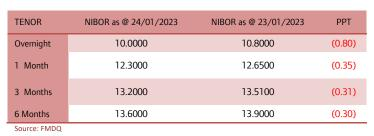
MPR: 17.50%

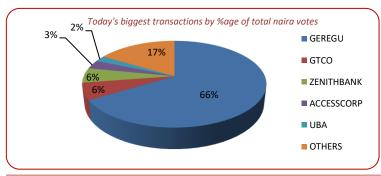
Dec'22 Inflation Rate: 21.34% Q3 2022 Real GDP: 2.25%

NGX Index Falls by 9 bps on Renewed Sell Pressure; NIBOR, NITTY Falls for All Tenor Buckets on Liquidity Boost...

The domestic stock market index closed at 52,612.55 points, down 0.09%, as bears returned to the local exchange amid market angst after the recent monetary policy rate hike by the CBN to 17.50% (from 16.50%). Hence, the year-to-date gain of the NGX ASI slipped to 2.66% despite the exchange printing a higher number of gainers (20) than losers (14). Notably, share prices of counters such as NB, CHAMPION, GEREGU, and GTCO declined by 9.90%, 8.00%, 4.04%, and 0.41%, respectively. The performance of the tracked sub-sector gauges was mixed, with the NGX Banking and NGX Insurance indices rising by 0.32% and 0.36%, respectively, while the NGX Consumer Goods index and the NGX Industrial index decreased by 0.13% and 0.36%, respectively. The NGX Oil & Gas index stayed constant. In the broader market, the NGX Premium index advanced by 33 bps, however, the NGX-30 index fell marginally by 1 bps. Meanwhile, trading activity remained upbeat, particularly on GEREGU shares, which accounted for 66% of the traded value today. Specifically, the total volume and value, increased by 26.90%, and 171.53%, respectively, to 182.40 million units and N4.82 billion. In terms of volume, GEREGU was the most active stock, with 23.84 million shares worth N3.20 billion changing hands in 56 deals.







TENOR	NITTY as @ 24/01/2023	NITTY as @ 23/01/2023	PPT
1Month	1.3400	1.7500	(0.41)
3 Months	2.1100	2.4000	(0.29)
6 Months	2.9000	3.3400	(0.44)
12 Months	4.9500	5.5900	(0.64)

MARKET STATISTICS	CLOSE	PREVIOUS	TODAY'S %	YTD %
All Share Index (ASI)	52,612.55	52,657.69	(0.09)	2.657
Deals	3,470	4,078	(14.91)	
Volume (millions)	182.40	143.74	26.90	
Value (₦' Millions)	4,821.88	1,775.82	171.53	
Market Cap (N' billions)	28,656.64	28,681.23	(0.09)	2.657

16.29% FGN MAR 10. 100.00 (0.05) 13.37%	Daily Δ Offer yield PF	Daily A	Price	(Years)	Bond Name
2027	(0.05) 13.37% -0.) (0.05)	109.00	10	
12.50% FGN MAR 2035 15 88.25 0.00 14.58%	0.00 14.58% 0.0	0.00	88.25	15	

SECTORED INDICES	CLOSE	PREVIOUS	TODAY'S % Δ
NGX BANKING	440.73	439.31	0.32
NGX INSURANCE	179.41	179.64	(0.13)
NGX CONSUMER GOODS	621.73	629.35	(1.21)
NGX OIL/GAS	479.32	479.32	0.00
NGX INDUSTRIAL	2,451.97	2,443.08	0.36

	(Teals)	FIICE			PFΙΔ
16.29% FGN MAR 2027	10	109.00	(0.05)	13.37%	-0.006
12.50% FGN MAR 2035	15	88.25	0.00	14.58%	0.011
16.25% FGN APR 2037	20	105.07	(0.35)	15.35%	0.007
12.98% FGN MAR 2050	30	86.99	0.39	14.96%	0.010

NGX OIL/GAS NGX INDUSTRIAL	479.32 2.451.97	479.32 2.443.08	0.00
ource: NGX, Cowry Research		27.13100	0.50

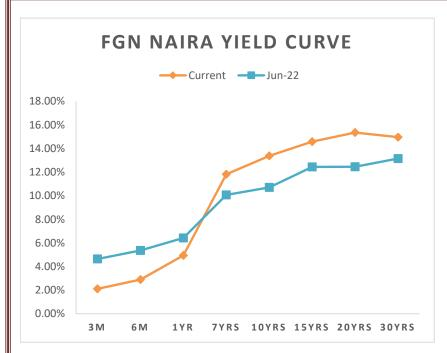
Source: FMDQ

Source: FMDQ

Eurobond Name	Maturity (Years)	Bid Price	Daily ∆	Offer Yield	Yield YTD PPT Δ
6.375% JUL 12, 2023	10	99.17	(0.21)	8.23%	-0.008
7.69% FEB 23, 2038	20	73.06	(2.11)	11.50%	-0.010
7.62% NOV 28, 2047	30	69.42	(2.53)	11.33%	-0.010

Source: FMDQ





USD/NGN Exchange Rate	24/01/2023	Previous	Daily %
I&E FX	N 462.00	№ 461.63	0.08%
Parallel	N 749	N 748	0.13%

Major Currencies	24/01/2023	Daily %	Yearly %
EURUSD	1.0862	-0.06%.	-3.89%.
GBPUSD	1.229	-0.68%.	-8.97%.
USDCHF	0.926	0.45%	0.89%
USDRUB	68.79	-0.26%.	-12.82%.
AUDUSD	0.702	-0.15%.	-1.86%.
NZDUSD	0.648	0.00%	-3.16%.
USDJPY	130.399	-0.20%.	14.54%
USDCNY	6.79	0.18%	7.22%
USDINR	81.61	0.17%	9.15%

Commodities	24/01/2023	Daily%	Yearly %
Crude Oil, \$/bbl.	81.612	-0.01%.	-3.32%.
Brent, \$/bbl.	88.228	0.04%	1.13%
Natural Gas, \$/MMBtu	3.418	-0.84%.	-11.80%.
Coal, \$/T	360	2.58%	59.82%
Gold, \$/t.oz	1929.64	-0.09%.	4.42%
Wheat, \$/Bu	729.21	1.28%	-9.72%.
Palm Oil, MYR/T	3892	0.08%	-26.87%.
Cocoa, \$/T	2615	0.27%	4.35%

Money Market

NIBOR fell across the board for all maturities tracked, likewise, other measures of money market stress eased, as banks with liquidity requested lower rates. Likewise, short-term benchmark rates, such as the open repo rate (OPR) and the overnight lending rate (OVN), fell to 9.83% (down from 10.67%) and 10.17% (down from 11.17%), respectively.

Meanwhile, NITTY decreased for all of the tenor buckets tracked, despite the average secondary market yield on T-bills expanding to 3.40% amid sell pressure on mid- and long-dated securities.

Bond Market

In the OTC bond market, the prices of plain vanilla FGN bonds remained relatively flat for most maturities monitored. In comparison, the average secondary market yield contracted by 5 basis points to 13.35%. Specifically, the yield on the 30-year debt decreased by 46 basis points (0.46%) to 14.96%. On the flip side, the 20-year paper was cheaper by 38 bps to 15.35%. Meanwhile, the yields on the 10-year and 15-year bonds stayed steady at 14.58% and 15.29%, respectively.

Elsewhere, the value of the FGN Eurobond decreased for most of the maturities tracked amid sustained bearish activity. Notably, the average secondary market yield increased to 10.73%.

Foreign Exchange Market

In FX, the Naira weakened further against the greenback, trading at N462 at the I&E windows. Similarly, the parallel market depreciated by 0.13% to N749 from N748.

Global Commodity Market

As of 3:30 p.m. GMT+1, Brent crude is up 0.04% to \$88.23 a barrel. Conversely, WTI crude oil fell 0.01% to \$81.61 per barrel.

Oil futures were little changed on Tuesday as investors weighed the risks of a global economic downturn against improved Chinese energy demand.

Spot gold traded around \$1929 per ounce (down 0.09%), limited by marginal gains on the benchmark US treasury yield.

Source: FMDQ, Trading Economics, OilPrice.com, Cowry Research



Corporate Bond Issuer	Description	Issue Date	Maturity Date	Coupon (%)	Yield (%)	Daily ∆
FBNQUEST MERCHANT BANK FUNDING SPV PLC	10.50 FBNQ SPV I 5-FEB-2023	05-Feb-20	05-Feb-23	10.50	1.30	-1.38
FLOUR MILLS OF NIGERIA PLC	10.00 FLOURMILLS IIIA 27-FEB-2023	27-Feb-20	27-Feb-23	10.00	3.71	-1.01
*C & I LEASING PLC	16.54 C&I LEASING I 11-JUN-2023	11-Jul-18	11-Jun-23	16.54	6.21	-0.03
STERLING INV. MGT. PLC	16.50 STERLING INV. 3-AUG-2023	03-Aug-16	03-Aug-23	16.50	4.97	-0.02
MIXTA REAL ESTATE PLC	16.50 MIXTA IIA 12-OCT-2023	12-Oct-18	12-Oct-23	16.50	6.42	-0.11
MIXTA REAL ESTATE PLC	17.75 MIXTA IIB 12-OCT-2023	12-Oct-18	12-Oct-23	17.75	12.12	-0.11
FLOUR MILLS OF NIGERIA PLC	16.00 FLOURMILLS II 30-OCT-2023	01-Nov-18	30-Oct-23	16.00	6.98	-0.13
STANBIC IBTC	15.75 STANBIC I 5-DEC-2023	17-Dec-18	05-Dec-23	15.75	7.53	-0.18
FCMB LIMITED	17.25 FCMB III 8-DEC-2023	09-Dec-16	08-Dec-23	17.25	7.95	-0.18
DANGOTE CEMENT PLC	11.25 DANGCEM IA 30-MAY-2024	26-May-21	30-May-24	11.25	10.73	-0.40
FLOUR MILLS OF NIGERIA PLC	11.10 FLOURMILLS IIIB 27-FEB-2025	27-Feb-20	27-Feb-25	11.10	15.75	-0.30
LAPO MFB SPV PLC	13.00 LAPO MFB II 30-MAR-2025	30-Mar-20	30-Mar-25	13.00	12.98	-0.27
DANGOTE CEMENT PLC	12.50 DANGCEM I 30-APR-2025	24-Apr-20	30-Apr-25	12.50	14.67	-0.25
CERPAC RECEIVABLES FUNDING SPV PLC	15.25 CERPAC-SPV I 7-MAY-2025	07-May-18	07-May-25	15.25	3.57	-0.61
UNITED CAPITAL PLC	12.50 UNICAP I 28-MAY-2025	28-May-20	28-May-25	12.50	12.73	-0.42
CERPAC RECEIVABLES FUNDING SPV PLC	15.50 CERPAC-SPV II 15-JUL-2025	11-Jul-18	15-Jul-25	15.50	4.20	-0.04
PARTHIAN PARTNERS FUNDING SPV PLC	13.50 PAPF SPV I 27-Jul-2025	27-Jul-22	27-Jul-25	13.50	14.21	-0.17
UNION BANK OF NIGERIA PLC	15.75 UNION II 3-SEP-2025	07-Sep-18	03-Sep-25	15.75	13.59	-0.14
STERLING INV. MGT. PLC	16.25 STERLING INV. II 6-OCT-2025	05-Oct-18	06-Oct-25	16.25	15.97	-0.12
WEMA FUNDING SPV PLC	16.50 WEMA FUNDING SPV II 12-OCT- 2025	12-Oct-18	12-Oct-25	16.50	16.04	-0.11
CORONATION MB FUNDING SPV PLC	6.25 CORO MB SPV I 30-NOV-2025	30-Nov-20	30-Nov-25	6.25	14.76	-0.07
FLOUR MILLS OF NIGERIA PLC	5.50 FLOURMILLS IV A 15-DEC-2025	14-Dec-20	15-Dec-25	5.50	13.39	-0.06
CARDINALSTONE FINANCING SPV PLC	7.00 CARDINAL SPV I 30-DEC-2025	30-Dec-20	30-Dec-25	7.00	12.07	-0.40
FSDH FUNDING SPV PLC	8.50 FSDH SPV PLC IA 16-FEB-2026	16-Feb-21	16-Feb-26	8.50	13.53	-0.02
FSDH FUNDING SPV PLC	8.00 FSDH SPV PLC IB 16-FEB-2026	16-Feb-21	16-Feb-26	8.00	13.53	-0.02
MECURE INDUSTRIES FUNDING SPV PLC	13.00 MECURE SPV PLC I 31-MAR-2026	31-Mar-21	31-Mar-26	13.00	14.15	-0.38
DANGOTE CEMENT PLC	12.50 DANGCEM IB 30-MAY-2026	26-May-21	30-May-26	12.50	13.75	-0.01
ACCESS BANK PLC	15.50 ACCESS BANK 23-JUL-2026	23-Jul-19	23-Jul-26	15.50	15.22	-0.10
SUNDRY FOODS FUNDING SPV PLC	13.50 SUNDRY SPV PLC I 15-DEC-2026	15-Dec-21	15-Dec-26	13.50	13.16	-0.23

www.cowryasset.com



Corporate Bond Issuer	Description	Issue Date	Maturity Date	Coupon (%)	Yield (%)	Daily Δ
EAT & GO FINANCE SPV PLC	14.25 EAT & GO FINANCE SPV 17-DEC-2026	17-Dec-19	17-Dec-26	14.25	14.44	-0.28
DANGOTE CEMENT PLC	11.85 DANGCEM IIA 30-APR-2027	27-Apr-22	30-Apr-27	11.85	14.40	0.01
AXXELA FUNDING 1 PLC	14.30 AXXELA I 20-MAY-2027	20-May-20	20-May-27	14.30	14.89	-0.16
ACCELEREX SPV PLC	14.00 ACSP I 15-JUN-2027	15-Jun-22	15-Jun-27	14.00	16.24	0.00
NOVAMBL INVESTMENTS SPV PLC	12.00 NOVAMBL SPV I 23-JUL-2027	23-Jul-20	23-Jul-27	12.00	17.47	0.01
UNICAP	15.00 UNICAP II 14-SEP-2027	14-Sep-22	14-Sep-27	15.00	15.50	0.01
*NMRC	7.20 NMRC III 2-NOV-2027	02-Nov-20	02-Nov-27	7.20	15.59	-0.17
VIATHAN FUNDING PLC	16.00 VIATHAN (GTD) 14-DEC-2027	15-Dec-17	14-Dec-27	16.00	13.44	-0.04
FLOUR MILLS OF NIGERIA PLC	6.25 FLOURMILLS IV B 14-DEC-2027	14-Dec-20	14-Dec-27	6.25	15.24	0.00
BUA CEMENT PLC	7.50 BUACEM I 30-DEC-2027	30-Dec-20	30-Dec-27	7.50	13.62	-0.02
MTN NIGERIA COMMUNICATIONS PLC	13.00 MTN COM PLC I 5-MAY-2028	05-May-21	05-May-28	13.00	14.55	0.00
DANGOTE CEMENT PLC	13.50 DANGCEM IC 30-MAY-2028	26-May-21	30-May-28	13.50	14.66	0.00
C&I LEASING PLC	15.50 C&I LEASING II 3-JUN-2028	03-Jun-21	03-Jun-28	15.50	15.43	-0.01
CERPAC RECEIVABLES FUNDING SPV PLC	14.50 CERPAC-SPV III 15-JUL-2028	10-Sep-21	15-Jul-28	14.50	16.48	0.01
ARDOVA PLC	13.30 ARDOVA PLC IA 12-NOV-2028	12-Nov-21	12-Nov-28	13.30	14.22	-0.01
EAT & GO FINANCE SPV PLC	13.25 EAT & GO FINANCE SPV 8-MAR-2029	08-Mar-22	08-Mar-29	13.25	16.44	0.01
PRESCO PLC	12.85 PRESCO PLC 5-APR-2029	05-Apr-22	05-Apr-29	12.85	15.38	0.01
DANGOTE CEMENT PLC	12.35 DANGCEM IIB 30-APR-2029	27-Apr-22	30-Apr-29	12.35	14.90	0.00
UNION BANK OF NIGERIA PLC	16.20 UNION III 27-JUN-2029	27-Jun-19	27-Jun-29	16.20	17.15	0.00
DANGOTE INDUSTRIES FUNDING PLC	12.75 DANGIFP IA 19-JUL-2029	19-Jul-22	19-Jul-29	12.75	15.66	0.00
GEREGU POWER PLC	14.50 GERP 128-JUL-2029	28-Jul-22	28-Jul-29	14.50	16.29	0.01
*NMRC	14.90 NMRC I 29-JUL-2030	29-Jul-15	29-Jul-30	14.90	14.47	0.01
TSL SPV PLC	10.00 TSL SPV I (GTD) 6-OCT-2030	06-Oct-20	06-Oct-30	10.00	15.90	0.01
FBNQ MB FUNDING SPV PLC	6.25 FBNQ MB SPV II 16-DEC-2030	16-Dec-20	16-Dec-30	6.25	15.00	0.00
FIDELITY BANK PLC	8.50 FIDELITY I 7-JAN-2031	07-Jan-21	07-Jan-31	8.50	15.01	0.00
PRIMERO BRT SECURITISATION SPV PLC	17.00 PRIMERO BRT-SPV 27-OCT-2031	24-May-19	27-Oct-31	17.00	16.87	0.00
MTN NIGERIA COMMUNICATIONS PLC	12.75 MTN COM PLC II 4-NOV-2031	04-Nov-21	04-Nov-31	12.75	15.00	0.00
ARDOVA PLC	13.65 ARDOVA PLC IB 12-NOV-2031	12-Nov-21	12-Nov-31	13.65	15.28	0.00
GPC-SPV COMPANY PLC	13.00 GPC SPV PLC (GTD) 23-NOV-2031	23-Nov-21	23-Nov-31	13.00	14.71	0.00
PAT DIGITAL INFRA FUND SPV PLC	13.25 PAT SPV PLC (GTD) 2-FEB-2032	02-Feb-22	02-Feb-32	13.25	15.01	0.00
DANGOTE CEMENT PLC	13.00 DANGCEM IIC 30-APR-2032	27-Apr-22	30-Apr-32	13.00	15.71	0.00
DANGOTE CEMENT PLC	13.00 DANGCEM IIC 30-APR-2032	19-Jul-22	19-Jul-32	13.50	15.94	0.00
*NMRC	13.80 NMRC II 15-MAR-2033	21-May-18	15-Mar-33	13.80	14.80	0.00
GEL UTILITY FUNDING SPV PLC	15.15 GEL UTILITY-SPV (GTD) 28-AUG-2034	28-Aug-19	28-Aug-34	15.15	15.55	0.00
LFZC FUNDING SPV PLC	13.25 LFZC II 16-MAR-2042	10-May-22	16-Mar-42	13.25	16.28	0.05

www.cowryasset.com